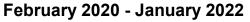
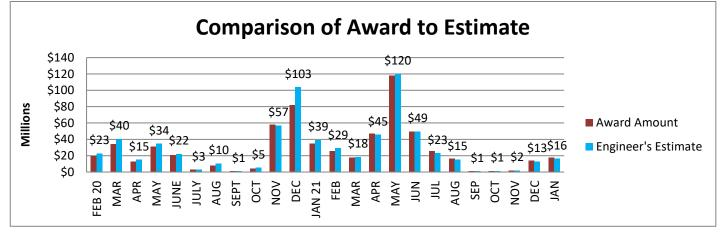
Awarded Design Bid-Build Contracts: Award to Estimate with Average Number of Bidders by Month





	Average				Percent Difference
	Number of	Number of	Engineer's		Between Estimate and
Month	Bidders	Projects	Estimate	Contract Award Amount	Award
February 20	5	10	\$22,617,249.00	\$19,448,139.00	-14.0%
March	5	5	\$40,184,808.00	\$34,324,550.00	-14.6%
April	4	11	\$14,815,642.00	\$12,282,952.00	-17.1%
May	3	12	\$34,337,191.00	\$30,675,287.00	-10.7%
June	5	8	\$21,904,179.00	\$20,511,844.00	-6.4%
July	4	3	\$2,502,440.00	\$2,484,450.00	-0.7%
August	4	6	\$10,409,043.00	\$7,478,581.00	-28.2%
September	4	2	\$815,020.00	\$728,554.00	-10.6%
October	5	4	\$4,999,176.00	\$3,910,663.00	-21.8%
November	4	6	\$56,977,221.00	\$57,966,138.00	1.7%
December	5	12	\$103,483,514.00	\$81,525,699.00	-21.2%
January-21	4	12	\$39,172,832.00	\$34,613,080.00	-11.6%
February	4	8	\$28,861,805.00	\$25,599,455.00	-11.3%
March	4	11	\$18,183,611.00	\$17,200,183.00	-5.4%
April	4	15	\$45,490,765.00	\$46,553,976.00	2.3%
May	3	13	\$119,798,071.00	\$118,011,329.00	-1.5%
June	4	12	\$49,420,914.00	\$49,078,954.00	-0.7%
July	3	7	\$22,843,885.00	\$25,181,875.00	10.2%
August	4	3	\$15,135,192.00	\$1,646,492.00	8.8%
September	2	4	\$896,752.00	\$831,912.00	-7.2%
*October	2	3	\$1,066,373.00	\$1,046,953.00	-1.8%
*November	5	2	\$1,610,870.00	\$1,773,107.00	10.1%
*December	3	6	\$12,860,167.00	\$13,833,317.00	7.6%
*January-22	4	4	\$16,258,076.00	\$17,566,886.00	8.1%

*Data not available in CCIS

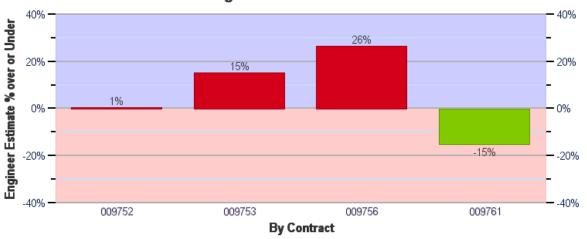
Note: Does not include Design Build, Emergency Contracts, On-Call, Single Source or Region Level Small Works Projects

Washington State Department of Transportation

Monthly Award to Estimate Comparison January 2022



Contract Number	Title	Award Date	Number of Bidders	Engineer's Estimate	Contract Award Amount	Over / Under Percent
9752	I-90, Dodson Rd To Adams County Line	1/20/2022	2	\$9,742,409.26	\$9,793,000.00	0.52%
9753	US 2 Et Al, NCR Bridge Patching 21-23	1/19/2022	4	\$2,386,029	\$2,746,623	15.11%
9756	SR 260 to Adams County Line - Paving	1/27/2022	3	\$3,665,134	\$4,632,773	26.40%
9761	Southworth Ferry Terminal Painting Pre	1/24/2022	5	\$464,504	\$394,490	-15.07%



Engineers Est Over/Under

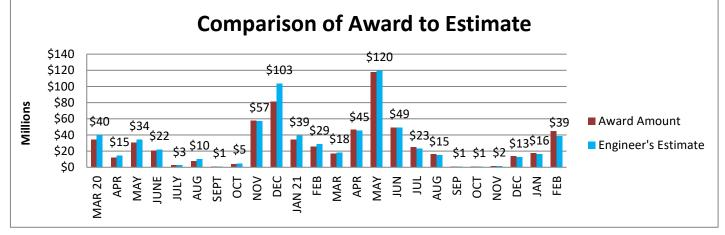
Data from January awards currently not available in CCIS

Note: Does not include Design Build, Emergency Contracts, On-Call, Single Source or Region Level Small Works Projects

Washington State Department of Transportation

Awarded Design Bid-Build Contracts: Award to Estimate with Average Number of Bidders by Month





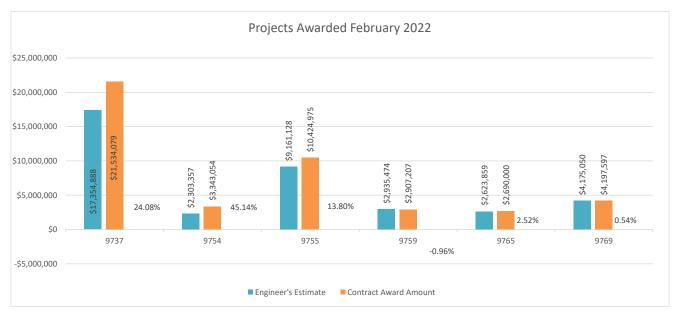
	Average				Percent Difference
	Number of	Number of	Engineer's		Between Estimate and
Month	Bidders	Projects	Estimate	Contract Award Amount	Award
March 20	5	5	\$40,184,808.00	\$34,324,550.00	-14.6%
April	4	11	\$14,815,642.00	\$12,282,952.00	-17.1%
May	3	12	\$34,337,191.00	\$30,675,287.00	-10.7%
June	5	8	\$21,904,179.00	\$20,511,844.00	-6.4%
July	4	3	\$2,502,440.00	\$2,484,450.00	-0.7%
August	4	6	\$10,409,043.00	\$7,478,581.00	-28.2%
September	4	2	\$815,020.00	\$728,554.00	-10.6%
October	5	4	\$4,999,176.00	\$3,910,663.00	-21.8%
November	4	6	\$56,977,221.00	\$57,966,138.00	1.7%
December	5	12	\$103,483,514.00	\$81,525,699.00	-21.2%
January-21	4	12	\$39,172,832.00	\$34,613,080.00	-11.6%
February	4	8	\$28,861,805.00	\$25,599,455.00	-11.3%
March	4	11	\$18,183,611.00	\$17,200,183.00	-5.4%
April	4	15	\$45,490,765.00	\$46,553,976.00	2.3%
May	3	13	\$119,798,071.00	\$118,011,329.00	-1.5%
June	4	12	\$49,420,914.00	\$49,078,954.00	-0.7%
July	3	7	\$22,843,885.00	\$25,181,875.00	10.2%
August	4	3	\$15,135,192.00	\$1,646,492.00	8.8%
September	2	4	\$896,752.00	\$831,912.00	-7.2%
*October	2	3	\$1,066,373.00	\$1,046,953.00	-1.8%
*November	5	2	\$1,610,870.00	\$1,773,107.00	10.1%
*December	3	6	\$12,860,167.00	\$13,833,317.00	7.6%
*January-22	4	4	\$16,258,076.00	\$17,566,886.00	8.1%
*February	4	6	\$38,553,756.00	\$45,096,911.00	17.0%
****	0010				

*Data not available in CCIS

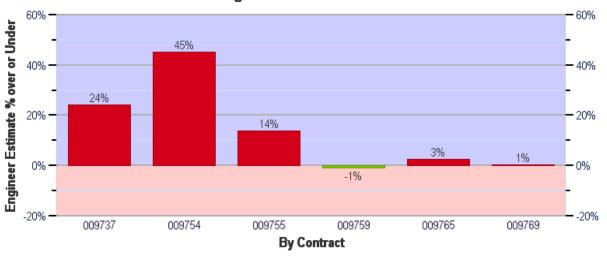
Note: Does not include Design Build, Emergency Contracts, On-Call, Single Source or Region Level Small Works Projects

Washington State Department of Transportation

Monthly Award to Estimate Comparison February 2022



Contract Number	Title	Award Date	Number of Bidders	Engineer's Estimate	Contract Award Amount	Over / Under Percent
9737	Bainbridge OHL Walkway Replacement & C	2/3/2022	9	\$17,354,888	\$21,534,079	24.08%
9754	Pepin Creek and Duffner Ditch Fish Passag	2/7/2022	3	\$2,303,357	\$3,343,054	45.14%
9755	SR 520 Vic I-5 Vic & SR 9 Vic Paving & ADA	2/1/2022	2	\$9,161,128	\$10,424,975	13.80%
9759	Davenport to Rearden Paving	2/1/2022	3	\$2,935,474	\$2,907,207	-0.96%
9765	Immel Rd to Arden Paving	2/17/2022	2	\$2,623,859	\$2,690,000	2.52%
9769	Skagit River Fish Passage	2/28/2022	4	\$4,175,050	\$4,197,597	0.54%



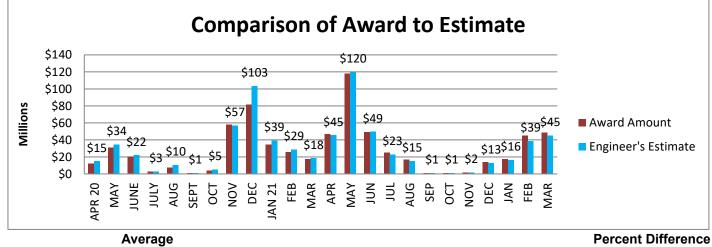
Engineers Est Over/Under

Data from January awards currently not available in CCIS

Note: Does not include Design Build, Emergency Contracts, On-Call, Single Source or Region Level Small Works Projects

Washington State Department of Transportation

Awarded Design Bid-Build Contracts: Award to Estimate with Average Number of Bidders by Month April 2020 - March 2022



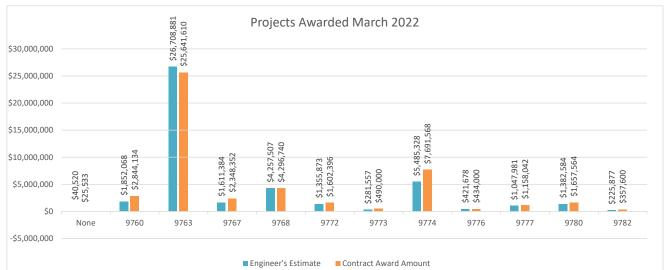
	Number of	Number of	Engineer's		Between Estimate and
Month	Bidders	Projects	Estimate	Contract Award Amount	Award
April-20	4	11	\$14,815,642.00	\$12,282,952.00	-17.1%
May	3	12	\$34,337,191.00	\$30,675,287.00	-10.7%
June	5	8	\$21,904,179.00	\$20,511,844.00	-6.4%
July	4	3	\$2,502,440.00	\$2,484,450.00	-0.7%
August	4	6	\$10,409,043.00	\$7,478,581.00	-28.2%
September	4	2	\$815,020.00	\$728,554.00	-10.6%
October	5	4	\$4,999,176.00	\$3,910,663.00	-21.8%
November	4	6	\$56,977,221.00	\$57,966,138.00	1.7%
December	5	12	\$103,483,514.00	\$81,525,699.00	-21.2%
January-21	4	12	\$39,172,832.00	\$34,613,080.00	-11.6%
February	4	8	\$28,861,805.00	\$25,599,455.00	-11.3%
March	4	11	\$18,183,611.00	\$17,200,183.00	-5.4%
April	4	15	\$45,490,765.00	\$46,553,976.00	2.3%
May	3	13	\$119,798,071.00	\$118,011,329.00	-1.5%
June	4	12	\$49,420,914.00	\$49,078,954.00	-0.7%
July	3	7	\$22,843,885.00	\$25,181,875.00	10.2%
August	4	3	\$15,135,192.00	\$1,646,492.00	8.8%
September	2	4	\$896,752.00	\$831,912.00	-7.2%
*October	2	3	\$1,066,373.00	\$1,046,953.00	-1.8%
*November	5	2	\$1,610,870.00	\$1,773,107.00	10.1%
*December	3	6	\$12,860,167.00	\$13,833,317.00	7.6%
*January-22	4	4	\$16,258,076.00	\$17,566,886.00	8.1%
*February	4	6	\$38,553,756.00	\$45,096,911.00	17.0%
*March	3	12	\$44,671,237.00	\$48,547,539.00	8.0%
*					

*Data not available in CCIS

Note: Does not include Design Build, Emergency Contracts, On-Call, Single Source or Region Level Small Works Projects

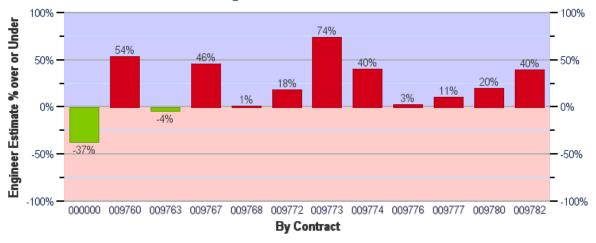
Washington State Department of Transportation

Monthly Award to Estimate Comparison March 2022



Contract Number	Title	Award Date	Number of Bidders	Engineer's Estimate	Contract Award Amount	Over / Under Percent
None	SR 204 Intersection Improv. Demo #	3/24/2022	2	\$40,520	\$25,533	-36.99%
9760	Us 395, Pasco -Flamingo Mobile Ho	3/3/2022	2	\$1,852,068	\$2,844,134	53.57%
9763	Sr 16 And Sr 302 (Spur), Purdy Cree	3/15/2022	11	\$26,708,881	\$25,641,610	-4.00%
9767	Sr 17, Grape Dr Intersection Safety	3/15/2022	2	\$1,611,384	\$2,348,352	45.74%
9768	Sr 410, 288th Ave Se Vic To Crystal	3/8/2022	4	\$4,257,507	\$4,296,740	0.92%
9772	Us 101, Delphi Rd To I-5 Paving And	3/11/2022	3	\$1,355,873	\$1,602,396	18.18%
9773	I-5, Jackson St & S Forest St Vic Fib	3/11/2022	2	\$281,557	\$490,000	74.03%
9774	Mudsen Creek -Remove Fish Barrie	3/18/2022	2	\$5,485,328	\$7,691,568	40.22%
9776	I-82, Coffin Rd Vicinity - Paving	3/22/2022	3	\$421,678	\$434,000	2.92%
9777	OR Strategic Bridge Preservation 21	3/23/2022	3	\$1,047,981	\$1,158,042	10.50%
9780	Us 101 / Hoquiam River, Riverside B	3/29/2022	2	\$1,382,584	\$1,657,564	19.89%
9782	Edmonds Ferry Terminal Paving Pre	3/22/2022	2	\$225,877	\$357,600	39.75%

Engineers Est Over/Under



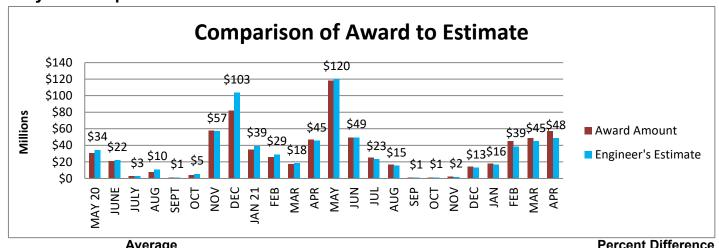
Data from March awards currently not available in CCIS

Note: Does not include Design Build, Emergency Contracts, On-Call, Single Source or Region Level Small Works Projects



Washington State Department of Transportation

Awarded Design Bid-Build Contracts: Award to Estimate with Average Number of Bidders by Month May 2020 - April 2022



	Average				Percent Difference
	Number of	Number of	Engineer's		Between Estimate and
Month	Bidders	Projects	Estimate	Contract Award Amount	Award
May	3	12	\$34,337,191.00	\$30,675,287.00	-10.7%
June	5	8	\$21,904,179.00	\$20,511,844.00	-6.4%
July	4	3	\$2,502,440.00	\$2,484,450.00	-0.7%
August	4	6	\$10,409,043.00	\$7,478,581.00	-28.2%
September	4	2	\$815,020.00	\$728,554.00	-10.6%
October	5	4	\$4,999,176.00	\$3,910,663.00	-21.8%
November	4	6	\$56,977,221.00	\$57,966,138.00	1.7%
December	5	12	\$103,483,514.00	\$81,525,699.00	-21.2%
January-21	4	12	\$39,172,832.00	\$34,613,080.00	-11.6%
February	4	8	\$28,861,805.00	\$25,599,455.00	-11.3%
March	4	11	\$18,183,611.00	\$17,200,183.00	-5.4%
April	4	15	\$45,490,765.00	\$46,553,976.00	2.3%
May	3	13	\$119,798,071.00	\$118,011,329.00	-1.5%
June	4	12	\$49,420,914.00	\$49,078,954.00	-0.7%
July	3	7	\$22,843,885.00	\$25,181,875.00	10.2%
August	4	3	\$15,135,192.00	\$1,646,492.00	8.8%
September	2	4	\$896,752.00	\$831,912.00	-7.2%
*October	2	3	\$1,066,373.00	\$1,046,953.00	-1.8%
*November	5	2	\$1,610,870.00	\$1,773,107.00	10.1%
*December	3	6	\$12,860,167.00	\$13,833,317.00	7.6%
*January-22	4	4	\$16,258,076.00	\$17,566,886.00	8.1%
*February	4	6	\$38,553,756.00	\$45,096,911.00	17.0%
*March	3	12	\$44,671,237.00	\$48,547,539.00	8.0%
*April	3	12	\$48,412,332.00	\$56,825,919.00	17.4%

*Data not available in CCIS

Note: Does not include Design Build, Emergency Contracts, On-Call, Single Source or Region Level Small Works Projects

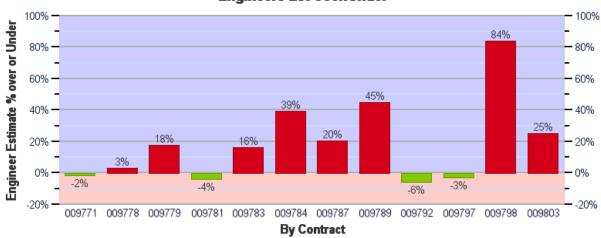
Washington State Department of Transportation



Monthly Award to Estimate Comparison April 2022

Engineer's Estimate Contract Award Amount

Contract Number	Title	Award Date	Number of Bidders	Engineer's Estimate	Co	ntract Award Amount	Over / Under Percent
9771	Sr 7, Sr 507 To S Of S 38th St Pavin	4/11/2022	3	\$ 1,652,575	\$	1,623,410	-1.76%
9778	Sr 17 Et Al, Ncr Seal 2022	4/11/2022	3	\$ 4,817,194	\$	4,970,000	3.17%
9779	US 195 Old BNRR Bridge to Jct SR	4/6/2022	2	\$ 6,735,196	\$	7,916,365	17.54%
9781	Jenkins Ck Vic & Tukwila Vic & SR 1	4/28/2022	4	\$ 9,173,000	\$	8,793,458	-4.14%
9783	I-5, Northgate Way & Maple Rd Brid	4/8/2022	7	\$ 4,552,743	\$	5,296,238	16.33%
9784	2022 Eastern Region, Chip Seal - So	4/8/2022	1	\$ 9,327,813	\$	12,979,000	39.14%
9787	Sr 142, Lyle To Little Klickitat River B	4/20/2022	3	\$ 2,504,775	\$	3,014,000	20.33%
9789	May Cr In Vic Of Dowans Cr Rd Gro	4/21/2022	3	\$ 615,613	\$	891,587	44.83%
9792	ER Bridge Deck Preventive Preserva	4/13/2022	1	\$ 2,277,403	\$	2,148,518	-5.66%
9797	2021 OR Region Wide Safety Featu	4/21/2022	2	\$ 739,927	\$	716,052	-3.23%
9798	Bridge Deck Preventive Preservation	4/21/2022	1	\$ 1,590,673	\$	2,929,292	84.15%
9803	Dusty to Colfax Climbing Lanes	4/28/2022	3	\$ 4,425,420	\$	5,548,000	25.37%



Engineers Est Over/Under

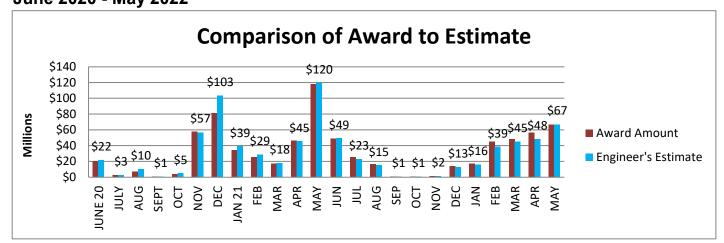
Data from April awards currently not available in CCIS

Note: Does not include Design Build, Emergency Contracts, On-Call, Single Source or Region Level Small Works Projects



Washington State Department of Transportation

Awarded Design Bid-Build Contracts: Award to Estimate with Average Number of Bidders by Month June 2020 - May 2022



	Average				Percent Difference
	Number of	Number of	Engineer's		Between Estimate and
Month	Bidders	Projects	Estimate	Contract Award Amount	Award
Jun-20	5	8	\$21,904,179.00	\$20,511,844.00	-6.4%
July	4	3	\$2,502,440.00	\$2,484,450.00	-0.7%
August	4	6	\$10,409,043.00	\$7,478,581.00	-28.2%
September	4	2	\$815,020.00	\$728,554.00	-10.6%
October	5	4	\$4,999,176.00	\$3,910,663.00	-21.8%
November	4	6	\$56,977,221.00	\$57,966,138.00	1.7%
December	5	12	\$103,483,514.00	\$81,525,699.00	-21.2%
January-21	4	12	\$39,172,832.00	\$34,613,080.00	-11.6%
February	4	8	\$28,861,805.00	\$25,599,455.00	-11.3%
March	4	11	\$18,183,611.00	\$17,200,183.00	-5.4%
April	4	15	\$45,490,765.00	\$46,553,976.00	2.3%
May	3	13	\$119,798,071.00	\$118,011,329.00	-1.5%
June	4	12	\$49,420,914.00	\$49,078,954.00	-0.7%
July	3	7	\$22,843,885.00	\$25,181,875.00	10.2%
August	4	3	\$15,135,192.00	\$1,646,492.00	8.8%
September	2	4	\$896,752.00	\$831,912.00	-7.2%
*October	2	3	\$1,066,373.00	\$1,046,953.00	-1.8%
*November	5	2	\$1,610,870.00	\$1,773,107.00	10.1%
*December	3	6	\$12,860,167.00	\$13,833,317.00	7.6%
*January-22	4	4	\$16,258,076.00	\$17,566,886.00	8.1%
*February	4	6	\$38,553,756.00	\$45,096,911.00	17.0%
*March	3	12	\$44,671,237.00	\$48,547,539.00	8.0%
*April	3	12	\$48,412,332.00	\$56,825,919.00	17.4%
*May	3	11	\$67,123,435.00	\$66,779,036.00	-0.5%

*Data not available in CCIS

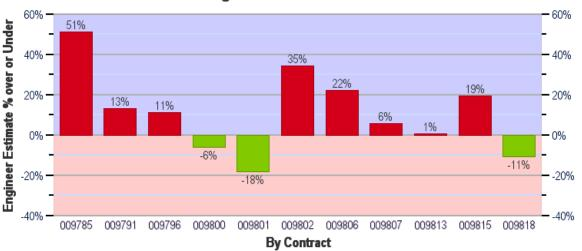
Note: Does not include Design Build, Emergency Contracts, On-Call, Single Source or Region Level Small Works Projects

Washington State Department of Transportation



Monthly Award to Estimate Comparison May 2022

Contract Number of Engineer's Contract Award Over / Under Number Title Award Date Bidders Estimate Amount Percent 9785 Tahlequah Ferry Terminal - Facility A 5/4/2022 2 \$305,920 \$462,794 51.28% 9791 Colville to Columbia River Paving 2 5/3/2022 \$3,293,654 \$3,729,000 13.22% 2 9796 Rocky Creek To Granite Creek BST 5/9/2022 \$7,467,042 \$8,305,491 11.23% 3 9800 I-205 To SE 164th Avenue Auxiliary \$18,191,935 5/9/2022 \$17,122,824 -5.88% 9801 SR 204 Intersection Improvements S 5/26/2022 5 \$17,157,416 \$14,088,088 -17.89% 9802 East of Leavenwoth - Slope Stabiliza 5/9/2022 2 \$192,851 \$259,651 34.64% 9806 Stevens Pass East - Paving 5/26/2022 3 \$6,110,748 \$7,467,584 22.20% 9807 NE 182nd Ave Intersection Improvem 5/12/2022 3 \$1,511,740 5.80% \$1,599,375 Oaks Ave I/C to Yakima River Bridge 5/19/2022 2 9813 \$8,598,995 \$8,655,673 0.66% 9815 2022 SCR Region Wide Chip Seal 3 \$4,159,340 \$4,969,063 19.47% 5/19/2022 9818 Belfair Area - Driveway Revision 5/19/2022 5 \$133,793 \$119,494 -10.69%



Engineers Est Over/Under

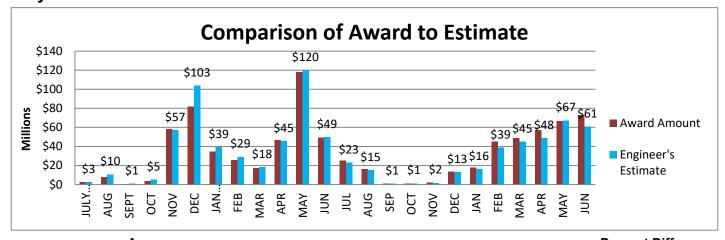
Data from May awards currently not available in CCIS

Note: Does not include Design Build, Emergency Contracts, On-Call, Single Source or Region Level Small Works Projects



Washington State Department of Transportation

Awarded Design Bid-Build Contracts: Award to Estimate with Average Number of Bidders by Month July 2020 - June 2022



	Average				Percent Difference
	Number of	Number of	Engineer's		Between Estimate and
Month	Bidders	Projects	Estimate	Contract Award Amount	Award
July	4	3	\$2,502,440.00	\$2,484,450.00	-0.7%
August	4	6	\$10,409,043.00	\$7,478,581.00	-28.2%
September	4	2	\$815,020.00	\$728,554.00	-10.6%
October	5	4	\$4,999,176.00	\$3,910,663.00	-21.8%
November	4	6	\$56,977,221.00	\$57,966,138.00	1.7%
December	5	12	\$103,483,514.00	\$81,525,699.00	-21.2%
January-21	4	12	\$39,172,832.00	\$34,613,080.00	-11.6%
February	4	8	\$28,861,805.00	\$25,599,455.00	-11.3%
March	4	11	\$18,183,611.00	\$17,200,183.00	-5.4%
April	4	15	\$45,490,765.00	\$46,553,976.00	2.3%
May	3	13	\$119,798,071.00	\$118,011,329.00	-1.5%
June	4	12	\$49,420,914.00	\$49,078,954.00	-0.7%
July	3	7	\$22,843,885.00	\$25,181,875.00	10.2%
August	4	3	\$15,135,192.00	\$1,646,492.00	8.8%
September	2	4	\$896,752.00	\$831,912.00	-7.2%
*October	2	3	\$1,066,373.00	\$1,046,953.00	-1.8%
*November	5	2	\$1,610,870.00	\$1,773,107.00	10.1%
*December	3	6	\$12,860,167.00	\$13,833,317.00	7.6%
*January-22	4	4	\$16,258,076.00	\$17,566,886.00	8.1%
*February	4	6	\$38,553,756.00	\$45,096,911.00	17.0%
*March	3	12	\$44,671,237.00	\$48,547,539.00	8.0%
*April	3	12	\$48,412,332.00	\$56,825,919.00	17.4%
*May	3	11	\$67,123,435.00	\$66,779,036.00	-0.5%
*June	3	20	\$60,590,380.00	\$72,586,258.00	19.8%
**June	5	1	\$249,464,179.00	\$285,464,518.00	14.5%

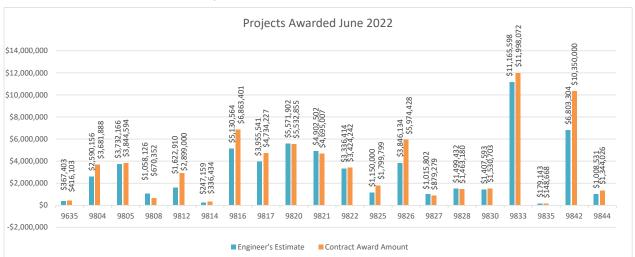
*Data not available in CCIS

**Also opened in June: Contract 9786 Cabin Cr I/C to West Easton I/C Phase 3 Add Lanes and Wildlife Bridges.

Note: Does not include Design Build, Emergency Contracts, On-Call, Single Source or Region Level Small Works Projects

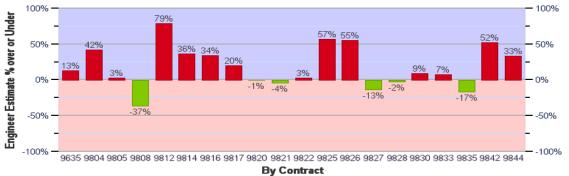
Washington State Department of Transportation





Contract			Number of	Engineer's	Contract Award	Over / Under
Number	Title	Award Date	Bidders	Estimate	Amount	Percent
9635	Mount Baker Tunnel Heat Detection System	6/27/2022	3	\$367,403	\$416,103	13.26%
9804	Duwamish River To S Spokane St Vic Pavin	6/7/2022	2	\$2,590,156	\$3,681,888	42.15%
9805	Dike Access W Br MP 22.7 & BNRR Br MP	6/3/2022	7	\$3,732,166	\$3,844,594	3.01%
9808	Mcallister Creek & Mud Bay Bridges Repair	6/9/2022	3	\$1,058,126	\$670,352	-36.65%
9812	21 - 23 SWR Regionwide Bridges Concrete	6/7/2022	2	\$1,622,910	\$2,899,000	78.63%
9814	Kincaid Sign Structure Replacement	6/14/2022	2	\$247,159	\$336,434	36.12%
9816	2022 OR Region Wide Chip Seal	6/13/2022	2	\$5,130,564	\$6,863,401	33.77%
9817	North of Sunnyside and I-82 I/C - Paving	6/7/2022	3	\$3,955,541	\$4,734,227	19.69%
9820	Selah Creek Bridge to Yakima Vicinity Pavin	6/15/2022	3	\$5,571,902	\$5,532,855	-0.70%
9821	Northwest Region HMA Crack Seal & Pavem	6/15/2022	3	\$4,902,502	\$4,695,007	-4.23%
9822	NE 162nd Ave to Leadbetter Rd Paving	6/10/2022	2	\$3,336,414	\$3,424,242	2.69%
9825	Northup Prewash Pad Retrofit NPDDES - N	6/27/2022	2	\$1,150,000	\$1,799,799	56.50%
9826	Olympic Peninsula Chip Seal	6/10/2022	2	\$3,846,134	\$5,974,428	55.34%
9827	Evans Creek Temp Bridge Removal	6/15/2022	3	\$1,015,802	\$879,279	-13.44%
9828	US 395 to RD 170 Paving	6/15/2022	3	\$1,499,432	\$1,463,180	-2.42%
9830	System Wide on-Call Off-Shore Maintenanc	6/27/2022	2	\$1,407,593	\$1,530,703	8.75%
9833	E Sunset Way Vic & NB Lowell Rd Vic PCC	6/21/2022	3	\$11,165,598	\$11,998,072	7.46%
9835	Kingston Ferry Terminal Transfer Span Ove	6/2/2022	2	\$179,143	\$148,668	-17.01%
9842	Loon Lake to Hafer Rd Paving	6/29.2022	2	\$6,803,304	\$10,350,000	52.13%
9844	West Easton to Renslow Vicinity Bridge Dec	6/29/2022	3	\$1,008,531	\$1,344,026	33.27%
*9786	Cabin Cr I/C to W Easton I/C Phase 3 Add L	6/22/2022	5	\$249,346,179	\$285,464,518	14.49%





*Contract 9786 is not included in graphs

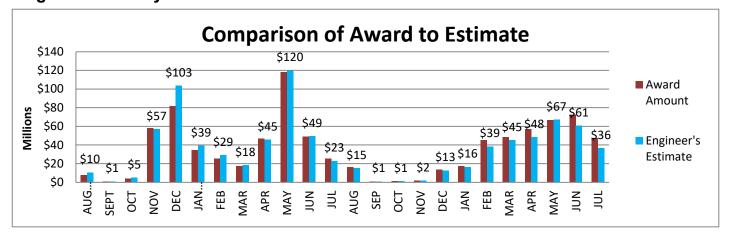
Data from June awards currently not available in CCIS

Note: Does not include Design Build, Emergency Contracts, On-Call, Single Source or Region Level Small Works Projects

77

Washington State Department of Transportation

Awarded Design Bid-Build Contracts: Award to Estimate with Average Number of Bidders by Month August 2020 - July 2022



	Average				Percent Difference
	Number of	Number of	Engineer's		Between Estimate and
Month	Bidders	Projects	Estimate	Contract Award Amount	Award
August-20	4	6	\$10,409,043.00	\$7,478,581.00	-28.2%
September	4	2	\$815,020.00	\$728,554.00	-10.6%
October	5	4	\$4,999,176.00	\$3,910,663.00	-21.8%
November	4	6	\$56,977,221.00	\$57,966,138.00	1.7%
December	5	12	\$103,483,514.00	\$81,525,699.00	-21.2%
January-21	4	12	\$39,172,832.00	\$34,613,080.00	-11.6%
February	4	8	\$28,861,805.00	\$25,599,455.00	-11.3%
March	4	11	\$18,183,611.00	\$17,200,183.00	-5.4%
April	4	15	\$45,490,765.00	\$46,553,976.00	2.3%
May	3	13	\$119,798,071.00	\$118,011,329.00	-1.5%
June	4	12	\$49,420,914.00	\$49,078,954.00	-0.7%
July	3	7	\$22,843,885.00	\$25,181,875.00	10.2%
August	4	3	\$15,135,192.00	\$1,646,492.00	8.8%
September	2	4	\$896,752.00	\$831,912.00	-7.2%
*October	2	3	\$1,066,373.00	\$1,046,953.00	-1.8%
*November	5	2	\$1,610,870.00	\$1,773,107.00	10.1%
*December	3	6	\$12,860,167.00	\$13,833,317.00	7.6%
*January-22	4	4	\$16,258,076.00	\$17,566,886.00	8.1%
*February	4	6	\$38,553,756.00	\$45,096,911.00	17.0%
*March	3	12	\$44,671,237.00	\$48,547,539.00	8.0%
*April	3	12	\$48,412,332.00	\$56,825,919.00	17.4%
*May	3	11	\$67,123,435.00	\$66,779,036.00	-0.5%
*June	3	20	\$60,590,380.00	\$72,586,258.00	19.8%
**June	5	1	\$249,464,179.00	\$285,464,518.00	14.5%
*July	3	10	\$36,494,971.00	\$47,385,519.00	29.8%

*Data not available in CCIS

**Also opened in June: Contract 9786 Cabin Cr I/C to West Easton I/C Phase 3 Add Lanes and Wildlife Bridges.

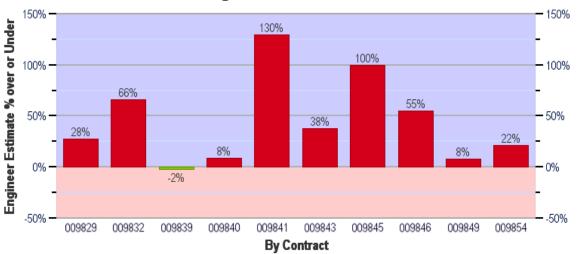
Note: Does not include Design Build, Emergency Contracts, On-Call, Single Source or Region Level Small Works Projects

Washington State Department of Transportation

Monthly Award to Estimate Comparison July 2022



Contract			Number of	Engineer's	Contract Award	Over / Under
Number	Title	Award Date	Bidders	Estimate	Amount	Percent
9829	Oregon State Line to Military Rd Vic Paving,	7/20/2022	3	\$4,659,401	\$5,945,000	27.53%
9832	I-90, Homestead Valley Rd To Hyak Bridge	7/7/2022	3	\$1,544,600	\$2,563,247	65.95%
9839	Eagle Harbor Maintenance Facility Slip F Dr	7/6/2022	5	\$5,231,367	\$5,116,468	-2.20%
9840	I-90, S Cle Elum Rd Bridges - Deck Rehabil	7/18/2022	3	\$13,450,838	\$14,589,091	8.46%
9841	I-5 And I-205, Concrete Panel Replacemen	7/5/2022	1	\$2,778,165	\$6,376,376	129.52%
9843	Us 2, Cashmere East Paving	7/7/2022	2	\$5,043,602	\$6,956,734	37.93%
9845	Kittitas & Yakima Co SE WA Centerline Rum	7/6/2022	2	\$1,264,890	\$2,530,479	100.06%
9846	NB 12th Street NE Girder Replacement	7/15/2022	2	\$950,755	\$1,472,060	54.83%
9849	Us 12, West Of White Pass- Repair Cable N	7/8/2022	2	\$552,952	\$596,064	7.80%
9854	Emergency Pavement Repair	7/14/2022	2	\$1,018,402	\$1,240,000	21.76%



Engineers Est Over/Under

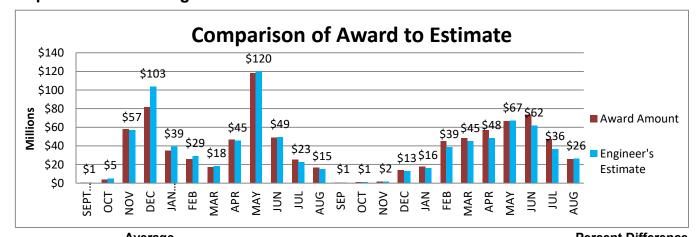
Data from July awards currently not available in CCIS

Note: Does not include Design Build, Emergency Contracts, On-Call, Single Source or Region Level Small Works Projects



Washington State Department of Transportation

Awarded Design Bid-Build Contracts: Award to Estimate with Average Number of Bidders by Month September 2020 - August 2022



	Average				Percent Difference
	Number of	Number of	Engineer's		Between Estimate and
Month	Bidders	Projects	Estimate	Contract Award Amount	Award
September-20	4	2	\$815,020.00	\$728,554.00	-10.6%
October	5	4	\$4,999,176.00	\$3,910,663.00	-21.8%
November	4	6	\$56,977,221.00	\$57,966,138.00	1.7%
December	5	12	\$103,483,514.00	\$81,525,699.00	-21.2%
January-21	4	12	\$39,172,832.00	\$34,613,080.00	-11.6%
February	4	8	\$28,861,805.00	\$25,599,455.00	-11.3%
March	4	11	\$18,183,611.00	\$17,200,183.00	-5.4%
April	4	15	\$45,490,765.00	\$46,553,976.00	2.3%
May	3	13	\$119,798,071.00	\$118,011,329.00	-1.5%
June	4	12	\$49,420,914.00	\$49,078,954.00	-0.7%
July	3	7	\$22,843,885.00	\$25,181,875.00	10.2%
August	4	3	\$15,135,192.00	\$1,646,492.00	8.8%
September	2	4	\$896,752.00	\$831,912.00	-7.2%
October	2	3	\$1,066,373.00	\$1,046,953.00	-1.8%
November	5	2	\$1,610,870.00	\$1,773,107.00	10.1%
*December	3	6	\$12,860,167.00	\$13,833,317.00	7.6%
January-22	4	4	\$16,258,076.00	\$17,566,886.00	8.1%
February	4	6	\$38,553,756.00	\$45,096,911.00	17.0%
March April	3	12	\$44,671,237.00	\$48,547,539.00	8.0%
May	3	12	\$48,412,332.00	\$56,825,919.00	17.4%
*# June	3	11	\$67,123,435.00	\$66,779,036.00	-0.5%
**June	3	20	\$60,590,380.00	\$72,586,258.00	19.8%
*July	5	1	\$249,464,179.00	\$285,464,518.00	14.5%
*August	3	10	\$36,494,971.00	\$47,385,519.00	29.8%
	4	5	\$26,207,213.00	\$25,859,593.00	-1.3%

*Some data not available in CCIS

*# Data updated after CCIS updated

**Also opened in June 2022: Contract 9786 Cabin Cr I/C to West Easton I/C Phase 3 Add Lanes and Wildlife Bridges.

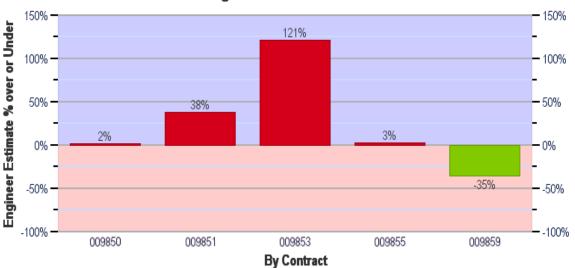
Note: Does not include Design Build, Emergency Contracts, On-Call, Single Source or Region Level Small Works Projects

Washington State Department of Transportation

Monthly Award to Estimate Comparison August 2022



Contract			Number of	Engineer's	Contract Award	Over / Under
Number	Title	Award Date	Bidders	Estimate	Amount	Percent
9850	I-405, Bn Rr Bridge To Ped Trail Bridge Seis	8/15/2022	5	\$14,306,219	\$14,564,090	1.80%
9851	Sr 18 Et Al, Northwest Region Hma Crack S	8/8/2022	3	\$2,013,559	\$2,775,406	37.84%
9853	Sr 524, Locust Way Vic To Larch Way Vic D	8/5/2022	1	\$344,322	\$761,675	121.21%
9855	I-90 Et Al, Scr Region Wide - Roadside Hard	8/8/2022	4	\$4,190,319	\$4,297,422	2.56%
9859	Sr 526, Airport Rd To E Casino Rd Seismic	8/16/2022	5	\$5,352,794	\$3,461,000	-35.34%



Engineers Est Over/Under

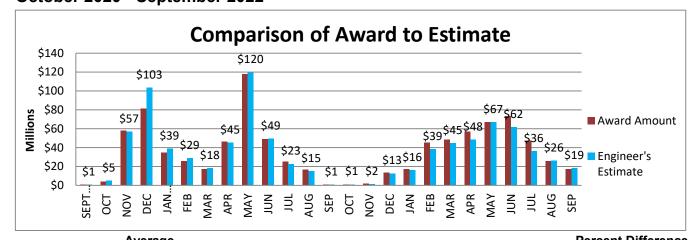
Data from July awards currently not available in CCIS

Note: Does not include Design Build, Emergency Contracts, On-Call, Single Source or Region Level Small Works Projects



Washington State Department of Transportation

Awarded Design Bid-Build Contracts: Award to Estimate with Average Number of Bidders by Month October 2020 - September 2022



	Average				Percent Difference
	Number of	Number of	Engineer's		Between Estimate and
Month	Bidders	Projects	Estimate	Contract Award Amount	Award
October-20	5	4	\$4,999,176.00	\$3,910,663.00	-21.8%
November	4	6	\$56,977,221.00	\$57,966,138.00	1.7%
December	5	12	\$103,483,514.00	\$81,525,699.00	-21.2%
January-21	4	12	\$39,172,832.00	\$34,613,080.00	-11.6%
February	4	8	\$28,861,805.00	\$25,599,455.00	-11.3%
March	4	11	\$18,183,611.00	\$17,200,183.00	-5.4%
April	4	15	\$45,490,765.00	\$46,553,976.00	2.3%
May	3	13	\$119,798,071.00	\$118,011,329.00	-1.5%
June	4	12	\$49,420,914.00	\$49,078,954.00	-0.7%
July	3	7	\$22,843,885.00	\$25,181,875.00	10.2%
August	4	3	\$15,135,192.00	\$1,646,492.00	8.8%
September	2	4	\$896,752.00	\$831,912.00	-7.2%
October	2	3	\$1,066,373.00	\$1,046,953.00	-1.8%
November	5	2	\$1,610,870.00	\$1,773,107.00	10.1%
*December	3	6	\$12,860,167.00	\$13,833,317.00	7.6%
January-22	4	4	\$16,258,076.00	\$17,566,886.00	8.1%
February	4	6	\$38,553,756.00	\$45,096,911.00	17.0%
March April	3	12	\$44,671,237.00	\$48,547,539.00	8.0%
May	3	12	\$48,412,332.00	\$56,825,919.00	17.4%
*# June	3	11	\$67,123,435.00	\$66,779,036.00	-0.5%
**June	3	20	\$60,590,380.00	\$72,586,258.00	19.8%
*July	5	1	\$249,464,179.00	\$285,464,518.00	14.5%
*August	3	10	\$36,494,971.00	\$47,385,519.00	29.8%
*September	4	5	\$26,207,213.00	\$25,859,593.00	-1.3%
	4	6	\$17,153,854.00	\$18,556,759.00	-7.6%

*Some data not available in CCIS

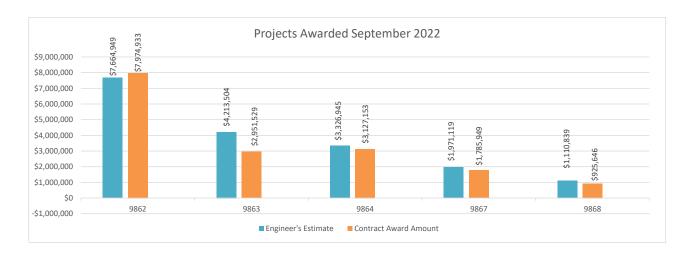
*# Data updated after CCIS updated

**Also opened in June 2022: Contract 9786 Cabin Cr I/C to West Easton I/C Phase 3 Add Lanes and Wildlife Bridges.

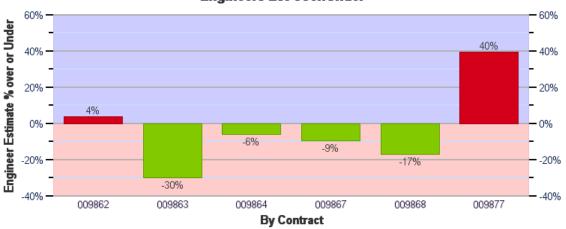
Note: Does not include Design Build, Emergency Contracts, On-Call, Single Source or Region Level Small Works Projects

Washington State Department of Transportation

Monthly Award to Estimate Comparison September 2022



Contract Number	Title	Award Date	Number of Bidders	Engineer's Estimate	Contract Award Amount	Over / Under Percent
9862	East Jefferson County Remove Fish Barriers	9/30/2022	7	\$7,664,949	\$7,974,933	4.04%
9863	Hood Canal Bridge Replace Pontoon Hatche	9/20/2022	7	\$4,213,504	\$2,951,529	-29.95%
9864	Strategic Concrete Bridge Deck Preservatio	9/19/2022	4	\$3,326,945	\$3,127,153	-6.01%
9867	Twanoh Creek - Remove Fish Barrier	9/22/2022	4	\$1,971,119	\$1,785,949	-9.39%
9868	Vantage - Upgrade ITS Components	9/29/2022	3	\$1,110,839	\$925,646	-16.67%
9877	Cle Elum River Bridges Phs. 2 Roadside Re	9/28/2022	1	\$278,404	\$388,644	39.60%



Engineers Est Over/Under

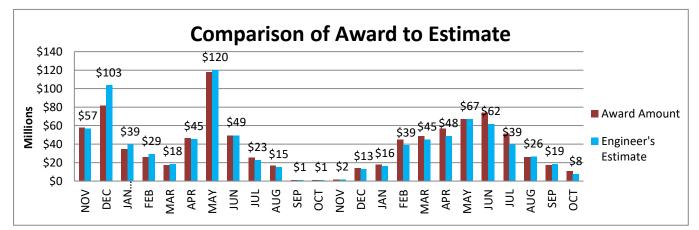
Data from September awards currently not available in CCIS

Note: Does not include Design Build, Emergency Contracts, On-Call, Single Source or Region Level Small Works Projects



Washington State Department of Transportation

Awarded Design Bid-Build Contracts: Award to Estimate with Average Number of Bidders by Month November 2020 - October 2022



	Average				Percent Difference
	Number of	Number of	Engineer's		Between Estimate and
Month	Bidders	Projects	Estimate	Contract Award Amount	Award
November 20	4	6	\$56,977,221.00	\$57,966,138.00	1.7%
December	5	12	\$103,483,514.00	\$81,525,699.00	-21.2%
January-21	4	12	\$39,172,832.00	\$34,613,080.00	-11.6%
February	4	8	\$28,861,805.00	\$25,599,455.00	-11.3%
March	4	11	\$18,183,611.00	\$17,200,183.00	-5.4%
April	4	15	\$45,490,765.00	\$46,553,976.00	2.3%
May	3	13	\$119,798,071.00	\$118,011,329.00	-1.5%
June	4	12	\$49,420,914.00	\$49,078,954.00	-0.7%
July	3	7	\$22,843,885.00	\$25,181,875.00	10.2%
August	4	3	\$15,135,192.00	\$1,646,492.00	8.8%
September	2	4	\$896,752.00	\$831,912.00	-7.2%
October	2	3	\$1,066,373.00	\$1,046,953.00	-1.8%
November	5	2	\$1,610,870.00	\$1,773,107.00	10.1%
*December	3	6	\$12,860,167.00	\$13,833,317.00	7.6%
January-22	4	4	\$16,258,076.00	\$17,566,886.00	8.1%
February	4	6	\$38,553,756.00	\$45,096,911.00	17.0%
March	3	12	\$44,671,237.00	\$48,547,539.00	8.0%
April	3	12	\$48,412,332.00	\$56,825,919.00	17.4%
May	3	11	\$67,123,435.00	\$66,779,036.00	-0.5%
*# June	3	20	\$60,590,380.00	\$72,586,258.00	19.8%
**June	5	1	\$249,464,179.00	\$285,464,518.00	14.5%
*#July	2	11	\$39,100,128.00	\$51,012,390.00	30.5%
August	4	5	\$26,207,213.00	\$25,859,593.00	-1.3%
September	4	6	\$17,153,854.00	\$18,556,759.00	-7.6%
October	5	2	\$7,677,144.00	\$10,528,722.00	37.1%

*Some data not available in CCIS

*# Data updated after CCIS updated

**Also opened in June 2022: Contract 9786 Cabin Cr I/C to West Easton I/C Phase 3 Add Lanes and Wildlife Bridges.

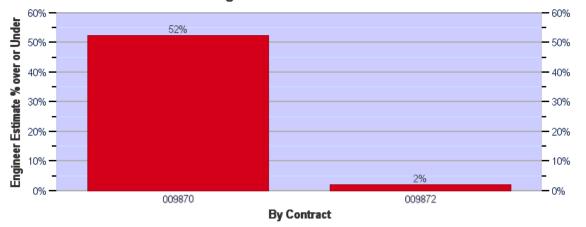
Note: Does not include Design Build, Emergency Contracts, On-Call, Single Source or Region Level Small Works Projects

Washington State Department of Transportation

Monthly Award to Estimate Comparison October 2022



Contract			Number of	Engineer's	Contract Award	Over / Under
Number	Title	Award Date	Bidders	Estimate	Amount	Percent
9870	Sr 411, Cowlitz River Bridge Replace Bridge	10/10/2022	3	5,345,861.00	8,150,343.90	52.46%
9872	Sr 516, Barnes Creek Fish Passage	10/24/2022	6	2,331,283.08	2,378,378.00	2.02%



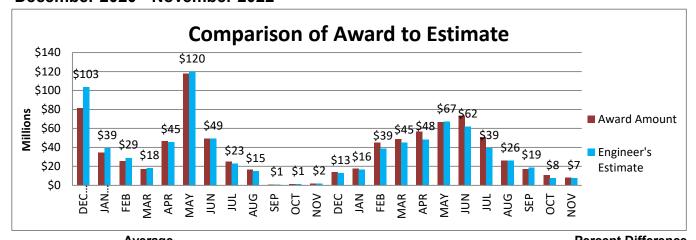
Engineers Est Over/Under

Note: Does not include Design Build, Emergency Contracts, On-Call, Single Source or Region Level Small Works Projects



Washington State Department of Transportation

Awarded Design Bid-Build Contracts: Award to Estimate with Average Number of Bidders by Month December 2020 - November 2022



	Average				Percent Difference
	Number of	Number of	Engineer's		Between Estimate and
Month	Bidders	Projects	Estimate	Contract Award Amount	Award
December 20	5	12	\$103,483,514.00	\$81,525,699.00	-21.2%
January-21	4	12	\$39,172,832.00	\$34,613,080.00	-11.6%
February	4	8	\$28,861,805.00	\$25,599,455.00	-11.3%
March	4	11	\$18,183,611.00	\$17,200,183.00	-5.4%
April	4	15	\$45,490,765.00	\$46,553,976.00	2.3%
May	3	13	\$119,798,071.00	\$118,011,329.00	-1.5%
June	4	12	\$49,420,914.00	\$49,078,954.00	-0.7%
July	3	7	\$22,843,885.00	\$25,181,875.00	10.2%
August	4	3	\$15,135,192.00	\$1,646,492.00	8.8%
September	2	4	\$896,752.00	\$831,912.00	-7.2%
October	2	3	\$1,066,373.00	\$1,046,953.00	-1.8%
November	5	2	\$1,610,870.00	\$1,773,107.00	10.1%
*December	3	6	\$12,860,167.00	\$13,833,317.00	7.6%
January-22	4	4	\$16,258,076.00	\$17,566,886.00	8.1%
February	4	6	\$38,553,756.00	\$45,096,911.00	17.0%
March April	3	12	\$44,671,237.00	\$48,547,539.00	8.0%
May	3	12	\$48,412,332.00	\$56,825,919.00	17.4%
*# June	3	11	\$67,123,435.00	\$66,779,036.00	-0.5%
**June	3	20	\$60,590,380.00	\$72,586,258.00	19.8%
*#July	5	1	\$249,464,179.00	\$285,464,518.00	14.5%
August	2	11	\$39,100,128.00	\$51,012,390.00	30.5%
September	4	5	\$26,207,213.00	\$25,859,593.00	-1.3%
October	4	6	\$17,153,854.00	\$18,556,759.00	-7.6%
*November	5	2	\$7,677,144.00	\$10,528,722.00	37.1%
	3	6	\$7,324,685.00	\$8,291,782.00	13.2%

*Some data not available in CCIS

*# Data updated after CCIS updated

**Also opened in June 2022: Contract 9786 Cabin Cr I/C to West Easton I/C Phase 3 Add Lanes and Wildlife Bridges.

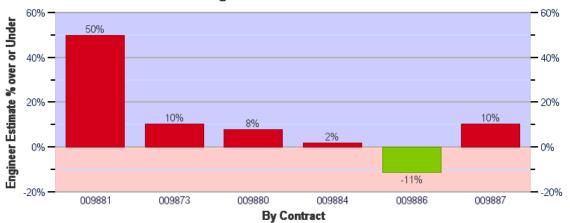
Note: Does not include Design Build, Emergency Contracts, On-Call, Single Source or Region Level Small Works Projects

Washington State Department of Transportation

Monthly Award to Estimate Comparison November 2022



Contrac Numbe		Award Date	Number of Bidders	Engineer's Estimate	Contract Award Amount	Over / Under Percent
9873	Anacortes Ferry Terminal - Tollbooth Replac	11/7/2022	2	\$2,807,365	\$3,100,185	10.43%
9880	66th Ave SE Vicinity Pedestrian Safety - Pha	11/1/2022	4	\$652,595	\$704,590	7.97%
9881	Us 101 / Sr 105 / Sr 105 Spur, Aberdeen Sig	11/18/2022	2	\$868,372.98	\$1,301,878.00	49.92%
9884	Breakaway Cable Terminal Replacement - F	11/9/2022	4	\$527,710.00	\$537,386.00	1.83%
9886	I-5, Smokey Point Nb/Sb Safety Rest Area	11/17/2022	3	\$367,847.70	\$326,869.00	-11.14%
9887	Southbound Up RR Bridge Deck Overlay	11/16/2022	2	\$2,100,794	\$2,320,874	10.48%



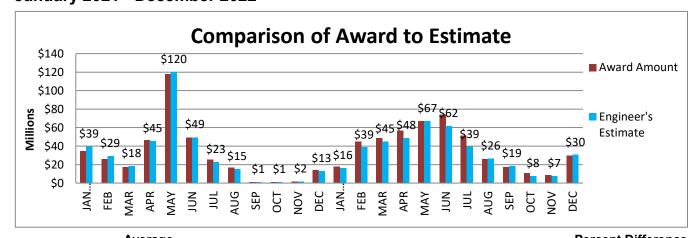
Engineers Est Over/Under

Note: Does not include Design Build, Emergency Contracts, On-Call, Single Source or Region Level Small Works Projects



Washington State Department of Transportation

Awarded Design Bid-Build Contracts: Award to Estimate with Average Number of Bidders by Month January 2021 - December 2022



	Average				Percent Difference
	Number of	Number of	Engineer's		Between Estimate and
Month	Bidders	Projects	Estimate	Contract Award Amount	Award
January-21	4	12	\$39,172,832.00	\$34,613,080.00	-11.6%
February	4	8	\$28,861,805.00	\$25,599,455.00	-11.3%
March	4	11	\$18,183,611.00	\$17,200,183.00	-5.4%
April	4	15	\$45,490,765.00	\$46,553,976.00	2.3%
May	3	13	\$119,798,071.00	\$118,011,329.00	-1.5%
June	4	12	\$49,420,914.00	\$49,078,954.00	-0.7%
July	3	7	\$22,843,885.00	\$25,181,875.00	10.2%
August	4	3	\$15,135,192.00	\$1,646,492.00	8.8%
September	2	4	\$896,752.00	\$831,912.00	-7.2%
October	2	3	\$1,066,373.00	\$1,046,953.00	-1.8%
November	5	2	\$1,610,870.00	\$1,773,107.00	10.1%
*December	3	6	\$12,860,167.00	\$13,833,317.00	7.6%
January-22	4	4	\$16,258,076.00	\$17,566,886.00	8.1%
February	4	6	\$38,553,756.00	\$45,096,911.00	17.0%
March April	3	12	\$44,671,237.00	\$48,547,539.00	8.0%
May	3	12	\$48,412,332.00	\$56,825,919.00	17.4%
*# June	3	11	\$67,123,435.00	\$66,779,036.00	-0.5%
**June	3	20	\$60,590,380.00	\$72,586,258.00	19.8%
*#July	5	1	\$249,464,179.00	\$285,464,518.00	14.5%
August	2	11	\$39,100,128.00	\$51,012,390.00	30.5%
September	4	5	\$26,207,213.00	\$25,859,593.00	-1.3%
October	4	6	\$17,153,854.00	\$18,556,759.00	-7.6%
*November	5	2	\$7,677,144.00	\$10,528,722.00	37.1%
*December	3	6	\$7,324,685.00	\$8,291,782.00	13.2%
	4	11	\$30,414,979.00	\$29,651,362.00	-2.5%

*Some data not available in CCIS

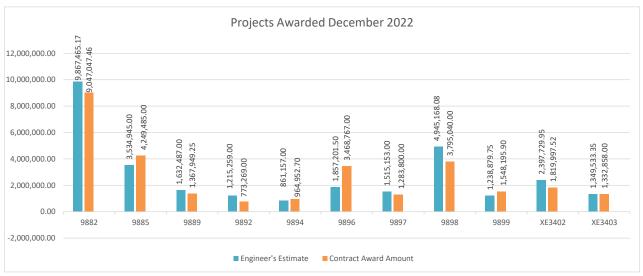
*# Data updated after CCIS updated

**Also opened in June 2022: Contract 9786 Cabin Cr I/C to West Easton I/C Phase 3 Add Lanes and Wildlife Bridges.

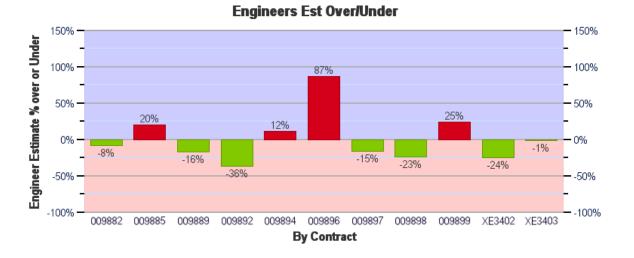
Note: Does not include Design Build, Emergency Contracts, On-Call, Single Source or Region Level Small Works Projects

Washington State Department of Transportation





Contract Number	Title	Award Date	Number of Bidders	Engineer's Estimate	Contract Award Amount	Over / Under Percent
9882	Us 101, Leland Creek And Unnamed Tribs R	12/8/2022	4	9,867,465.17	9,047,047.46	-8.31%
9885	Sr 96, North Creek Fish Passage	12/22/2022	5	3,534,945.00	4,249,485.00	20.21%
9889	Sr 970, Teanaway River - Ced Retrofit	12/2/2022	7	1,632,487.00	1,367,949.25	-16.20%
9892	Old Maid Coulee Bridge SB Deck Rehabilita	12/22/2022	4	1,215,259.00	773,269.00	-36.37%
9894	Clinton Ferry Terminal Vicinity Pedestrian C	12/13/2022	2	861,157.00	964,952.70	12.05%
9896	Sr 534, Unnamed Tributary To Carpenter C	12/13/2022	1	1,857,201.50	3,468,767.00	86.77%
9897	24th Avenue S Bridge Girder Replacement	12/28/2022	5	1,515,153.00	1,283,800.00	-15.27%
9898	Us 2, Creston To Rocklyn Rd Paving	12/21/2022	3	4,945,168.08	3,795,040.00	-23.26%
9899	SR 225 Intersection Construct Roundabout	12/28/2022	3	1,238,879.75	1,548,195.90	24.97%
XE3402	Sr 28, White Trail Rd Roundabout	12/2/2022	7	2,397,729.95	1,819,997.52	-24.09%
XE3403	Us 2, Colbert Rd - Intersection Revision	12/1/2022	4	1,349,533.35	1,332,858.00	-1.24%



Note: Does not include Design Build, Emergency Contracts, On-Call, Single Source or Region Level Small Works Projects

Washington State Department of Transportation